TRF-250

automatic, 3-phase transformer turns ratio finder









TRF-250

3-phase transformer turns ratio finder

Product Overview

The TRF-250 is Vanguard's fourth generation transformer turns ratio tester. This latest design provides a higher turns-ratio test voltage of 250Vac, provides a wireless Bluetooth PC interface, and features a 44-key "QWERTY"-style membrane keyboard. All these features greatly improve the accuracy of the turns ratio readings, ease of operation, and reliability.

The TRF-250 determines the turns ratio of the transformer under test using the IEEE C57.12.90 measurement method. The turns-ratio range is from 0.8 to 50,000 to 1. Transformer turns ratio, excitation current, and winding polarity are displayed on the built-in 128 x 64 pixels graphic LCD screen. The TRF-250 can be used as a standalone unit or can be computer-controlled.

outstanding features

- Ratio range: 0.8 50,000 : 1
- Capable of detecting 130 different 3-phase transformer types defined by ANSI, IEC, and Australian standards
- 4 test voltages: 4Vac, 40Vac, 100Vac, and 250 Vac
- Phase angle and excitation current measurement
- Bluetooth and USB PC interfaces
- 4.5" wide thermal printer (optional)

ordering information

Part No. Description

9105-UC TRF-250, cables, and PC software

9105-PR TRF-250 built-in thermal printer

option


9105-SC TRF-250 shipping case

TP4-CS TP4 thermal printer paper

(24 rolls)

The 250V Test Voltage Advantage

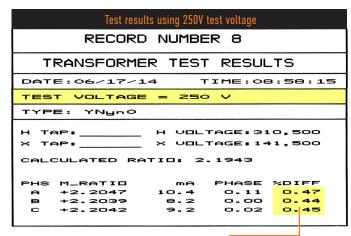
The 250V test voltage provided by the TRF-250 provides more accurate test results when measuring the transformer turns ratios of very large transformers with a built-in LTC. The three figures below show the turns ratio test results and corresponding percentage error of a 600MVA transformer with an LTC in the Lowest position using 40V, 100V, and 250V test voltages. At the 250V test voltage, the percentage error is less than 0.5% as specified in IEC 60076-1 and IEEE C57.12.00-2006-1 standards.



Test results using 100V test voltage	
RECORD NUMBER 7	
TRANSFORMER TEST RESULTS	
DATE:06/17/14 TIME:08:57	:19
TEST VOLTAGE = 100 V	
TYPE: YNyno	
H TAP: H VOLTAGE:310,500 X TAP: X VOLTAGE:141,500 CALCULATED RATIO: 2.1943	
PHS M_RATIO	
B +2.2044 6.6 0.39 0.	
C +2.2056 7.3 0.69 0.	51

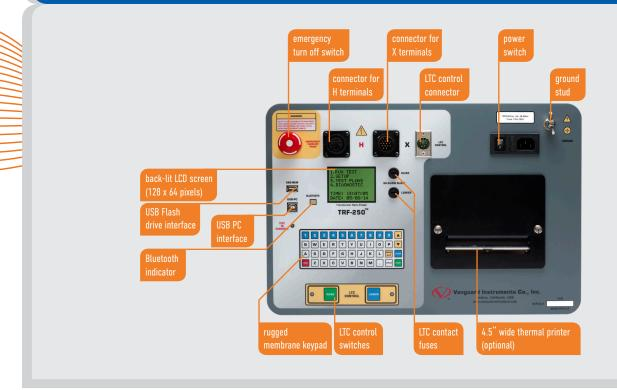
%Frror > 0.5%

%Frrnr > 0.5%



%Error < 0.5%

TRF-250 Controls & Indicators



Auto-Detect Transformer Configuration

The TRF-250 can automatically detect 130 specific vector groups for different transformer types defined by ANSI, CEI/IEC, and Australian standards.

Transformer Test Voltages

To prevent an accidental wrong test-lead hook-up (e.g., when the operator reverses H and X leads), the TRF-250 outputs a low-level test voltage to verify the hook-up condition before applying the full test voltage to the transformer. Four test voltages (4 Vac, 40 Vac, 100 Vac, 250 Vac) allow the TRF-250 to test CT's and PT's, as well as power transformers.

Load Tap Changer Control

Voltage regulator or LTC tap positions can be changed remotely using the unit's built-in transformer load tap changer. This feature eliminates the need to manually raise or lower tap positions from the transformer control panel.

Optional Built-in Thermal Printer

The TRF-250 offers an optional built-in 4.5" wide thermal printer that can be used to print test results.

User Interface

The TRF-250 features a back-lit LCD screen (128 x 64 pixels) that is viewable in both bright sunlight and low-light levels. The test results screen displays the transformer turns-ratio, excitation current, phase angle, and percentage error. The unit is controlled via a rugged, 44-key, "QWERTY"-style membrane keypad.

Computer Interface

In computer-controlled mode, the unit can be controlled via the Bluetooth or USB interface using the supplied PC software (Transformer Turns-Ratio Analyzer application provided with each unit). This Windows®-based application can be used to run tests and to store test results on a PC. Test results can also be exported to Excel, PDF, and XML formats for further analysis.

USB Flash Drive Interface

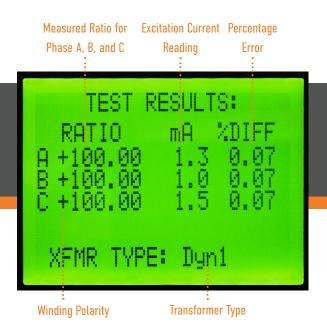
A built-in USB Flash drive interface provides a convenient method for transferring test plans and test records to or from a USB Flash drive. The user can store up to 999 transformer test plans and test records on a USB Flash drive, and the supplied PC software can be used to view the test records.

Internal Test Record Storage


Up to 112 test records can be stored in the TRF-250's Flash EEPROM memory. Each test record may contain up to 99 turns-ratio, excitation current, phase angle and nameplate voltage readings. Test records can be recalled locally or transferred to a PC via the available interfaces (Bluetooth, USB port, USB Flash drive port).

Transformer Test Plans

The TRF-250 can store up to 128 transformer testplans in its Flash EEPROM. A test-plan is comprised of the transformer nameplate voltages for each tap setting. The calculated turns ratio based on the nameplate voltages is compared with the measured turns-ratio to derive the percentage error and Pass/Fail results. By using a test plan, a transformer can be quickly tested and turns-ratio Pass/Fail reports can be reviewed. Test plans can be created with the PC software and can be transferred to the TRF-250 via the available interfaces (Bluetooth, USB port, USB Flash drive port).



typical test results screen



thermal printer output (optional)

Test results can be quickly printed in the field on the TRF-250's optional built-in thermal printer without the need to connect the unit to a PC.



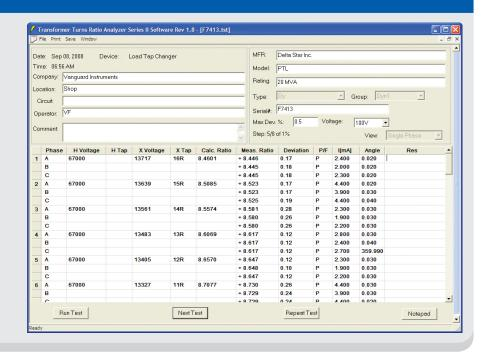
desktop printer output

Test reports can be generated with the included TTRA S2 PC software. Test records can be exported to Excel, PDF, and XML formats for further analysis.


TTRA S2 Software

The TRF-250 comes with the Vanguard Transformer Turns Ratio Analysis Series 2 (TTRA S2) PC software. The TTRA S2 software can be used to test winding turns ratios of transformers, voltage regulators, and load-tap changers. Test plans can be created using the TTRA S2 application and then transferred to the TRF-250. Test records can be exported to Excel, PDF, and XML formats for further analysis.

The latest version of the TTRA S2 software can always be downloaded free from the Vanguard web site at www.vanguard-instruments.com. Please note that you will need to create a free account on our site in order to download software or firmware.



TRF-250 technical specifications 100 - 240 Vac. physical **Dimensions:** 18"W x 5"H x 12" D (45.7 cm x 12.7 cm x 30.5 cm) input specifications Weight: 20 lbs. (9.1 Kg) power 50/60 Hz ANSI/IEEE C57.12.90 measuring ratio measuring 0.8 - 50,000:1 method 4 Vac: 0.8 - 1,000 (±0.08%), 1,001 - 4,000 (±0.1%), 4,001 - 15,000 (±0.25%) typical 40 Vac: 0.8 - 1,000 (±0.05%), 1,001 - 4,000 (±0.1%), 4,001 - 15,000 (±0.25%), 15,001 - 20,000 (±0.4%), 20,001 - 50,000 (±0.5%) turns-ratio 100 Vac: 0.8 - 1,000 (±0.05%), 1,001 - 4,000 (±0.1%), 4,001 - 15,000 (±0.25%), 15,001 - 20,000 (±0.4%), 20,001 - 50,000 (±0.5%) accuracy **250 Vac:** 0.8 - 1,000 (±0.03%), 1,001 - 4,000 (±0.1%), 4,001 - 15,000 (±0.2%), 15,001 - 20,000 (±0.4%), 20,001 - 50,000 (±0.5%) 4 Vac @ 1 Amp, 40 Vac @ 200 mA, 100 Vac @ 100 mA, test current 0 – 2 Amperes, accuracy: ±0.1mA, ±2% reading range voltages 250 Vac @ 50 mA of reading (±1 mA) display back-lit LCD screen (128 x 64 pixels) phase angle 0 - 360 degrees viewable in bright sunlight and low-light levels measurement accuracy: ±0.2 degree (±1 digit) Bluetooth, USB port printer built-in 4½" wide thermal printer (optional) computer interfaces Windows®-based transformer turns-ratio analysis software is included internal test stores up to 128 transformer test plans; software with purchase plan storage plans can be transferred to PC. internal test stores 112 complete transformer test records, each record holding the test external up to 999 test records on external record storage record header and up to 99 readings data storage USB flash drive (drive not included) designed to meet UL 61010A-1 and CAN/CSA C22.2 No. 1010.1-92 humidity 90% RH @ 40°C (104°F) safety standards non-condensing **Operating:** -10°C to +50°C (+15°F to +122°F) altitude 2,000 m (6,562 ft) temperature **Storage:** -30°C to +70°C (-22°F to +158°F) to full safety specifications One 15-foot (4.57m) single-phase set, one 15-foot (4.57m) 3-phase set, **Itc contact** 240 Vac, 2A cables one 25-foot (7.62m) extension set, one safety ground, one USB, cable bag shipping case, 30' (9.14 m) 3-phase H and X leads, 30' (9.14 m) single options warranty one year on parts and labor phase H and X leads NOTE: the above specifications are valid at nominal voltage and ambient temperature of +25°C (+77°F). Specifications are subject to change without notice.



Instruments designed and developed by the hearts and minds of utility electricians around the world.

Founded in 1991 and located in Ontario, California, USA, Vanguard InstrumentsTM offers a wide range of diagnostic test equipment that accurately and efficiently measures the health of critical substation equipment, such as transformers, circuit breakers, and protective relays.

Our first product was a computerized, extra high voltage (EHV) circuit breaker analyzer, which became the forerunner of an entire line of EHV circuit breaker test equipment. Over the years, our portfolio has grown tremendously to include microcomputer-based precision micro-ohmmeters; single- and three-phase transformer winding turns-ratio testers; transformer winding-resistance meters; mega-ohm resistance meters; and a variety of other application-specific products.

Our instruments are rugged, reliable, accurate, and user friendly. They eliminate tedious and time-consuming operations, while providing fast, complex test-result calculations. Using our equipment helps reduce errors and eliminates the need to memorize long sequences of procedural steps.

In 2017, Vanguard Instruments became a part of Doble Engineering Company, an energy industry leader in hardware, software, and services that diagnose and monitor the health of critical assets.





1520 S. Hellman Avenue Ontario, California 91761, USA **Phone** 909-923-9390 • **Fax** 909-923-9391

www.vanguard-instruments.com

Revision B. March 16, 2018
© Copyright 2018 Doble Engineering Company